
STEP SERIES

TWO STEP OUTSIDE CORNER

Product No. F030

This finely crafted foam step is built to impress. Since the Two Step Outside Corner is made of solid foam, it's light and convenient to move around and NO HARD EDGES, making it safe for learners of any age. With the entire STEP line you can fit them together for collaboration, tiered seating, or even small groups by simply shifting them around. The Step Series is a wonderful seating solution in transition spaces like, hallways and entry areas. Create a unique seating space in the center of a room or push them against a wall in any combination.



DETAILS


CONSTRUCTION

- Solid foam construction
- MDF baseboard to fit foot options
- Reinforced seams and stitching
- Made in USA
- Backed with a lifetime warranty

MODIFICATION

- Textile and placement
- Leg and foot options
- Colored stitching
- Power
- Embroidery

QUICK COMBOS



HOW TO SPECIFY FO30

STEP 1: HEIGHT

DIMENSION (LxW)	HEIGHT	STEP HEIGHT
38" x 38"	32"	16.5"

STEP 2: FOOT

1" STANDARD FOOT OPTIONS



Nylon Glide (G1)



Felt Glide (G1)



1" Low Profile Leg (L1) Black *Reference the product breakdown on back for availability.

STEP 3: GRADE AND TEXTILE

FABRIC DIRECTON

& COLOR GUIDE

GRADES & SWATCHES



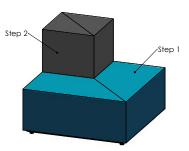
CLICK TO VIEW »



CLICK TO VIEW »

*Thread will default to match the seat textile.

COLOR GUIDE



STEP 4: ACCESSORIES (OPTIONAL)

INTEGRATED POWER OPTIONS* (PI, PI+)



.

Silver

PI = 1 Power Unit PI+ = 2 Power Units

EMBROIDERY

- Personalize your furniture with embroidery!
- We can embroider logos up to 12" x 15".

CAL TB-133

- Optional flame retardant add on.

EMBROIDERY SPECS





on back for availability.

STEP 5:	CONFIGURE P.	ART NUMBER

FILL IN YOUR PART NUMBER

											_										
F	0	3	0	-	3	8	Х	3	8	Х	3	2	-				-				
FAMI	LY				L			W			Н			FOOT				POWE	ER		
								STI	EP1					;	STEP	2		STEP	4 * (OF	TIONAL)

EXAMPLE PART NUMBER

F	0	3	0	-	3	8	Х	3	8	Х	3	2	Ì.	G	1	-	Р	1	
FAM	ILY				L			W			H.			F00	T-		POW	/ER	

STEP 6: CONFIGURE DESCRIPTION

FILL IN Y	OUR	DESCRIP	TION		
1. SIDE 1. Side					
LOCATION	GRADE	MANUFACTURER	PATTERN	COLOR	_
2. BACK					STEP 3
2. Back					
LOCATION	GRADE	MANUFACTURER	PATTERN	COLOR	
3. STEP 1					
3. Step 1					
LOCATION	GRADE	MANUFACTURER	PATTERN	COLOR	_
4. STEP 2					
4. Step 2					
LOCATION	GRADE	MANUFACTURER	PATTERN	COLOR	_
F00T			POWER*		
NAME/COLOR			COLOR	QUANTITY	
EMBROIDERY*			FIRE RE	ETARDANCY*	
LOCATION	NAN	IE			

1. Side	1	Spradling	Silvertex	Sage						
LOCATION	GRADE	MANUFACTURER	PATTERN	COLOR						
2. BACK										
2. Back	3	Momentum	Tribeca	Fossil						
LOCATION	GRADE	MANUFACTURER	PATTERN	COLOR						
3. STEP -1										
3. Step 1	3	Momentum	Tribeca	Fossil						
LOCATION	GRADE	MANUFACTURER	PATTERN	COLOR						
4. STEP -2										
4. Step 2	3	Momentum	Tribeca	Fossil						
LOCATION	GRADE	MANUFACTURER	PATTERN	COLOR						
FOOT			POW	ER*						
1"-Nylon Glide			Whi	te 1						
NAME/COLOR			COLOR	R QUANTIT						
EMBROIDER	•	ket Logo	FIRE RETARDANCY*							
Seat	nuc	ket Logo	CAL ID-133							

 $^{{\}it *Optional add-ons.}\ Reference\ product\ breakdown\ for\ availability.$

EXAMPLE CONFIGURATION

F030-38x38x32-G1-PI

1. Side: Grade 1, Spradling, Silvertex, Sage \mid 2. Back: Grade 3, Momentum, Tribeca, Fossil

3. Step 1: Grade 3, Momentum, Tribeca, Fossil \mid 4. Step 2: Grade 3, Momentum, Tribeca, Fossil

Foot: 1" Nylon Glide | Power: White, Quantity: 1 | Embroidery: Seat, Rocket logo | CAL TB-133

PRODUCT BREAKDOWN

TWO STEP OUTSIDE CORNER (F030)

		FOOT OPTIONS —														INTEGRATED POWER OPTION ————								
Product No.	Dimen./Weight	Zip	Star	ndard	3" Pre	3" Premium 6" Premium						Standard 3" Premium			6" Premium						TFL	Emb.		
Product No.	(LxWxH)	Z	G1	L1	R3	C3	S16	S29	C6	T6	R6	M6	G1	L1	R3	C3	S16	S29	C6	T6	R6	M6	IFL	CIIID.
F030-38x38x	32 38" x 38" x 32" 47 lbs.		1	×	_	-	_	_	_	_	_	_	✓	√	_	_	_	_	_	_	_	_	_	✓



ADDITIONAL RESOURCES

