
STEP SERIES

TWO STEP Inside Corner

Product No. F029

This finely crafted foam step is built to impress. Since the Two Step Inside Corner is made of solid foam, it's light and convenient to move around and NO HARD EDGES, making it safe for learners of any age. With the entire STEP line you can fit them together for collaboration, tiered seating, or even small groups by simply shifting them around. The Step Series is a wonderful seating solution in transition spaces like, hallways and entry areas. Create a unique seating space in the center of a room or push them against a wall in any combination.



DETAILS

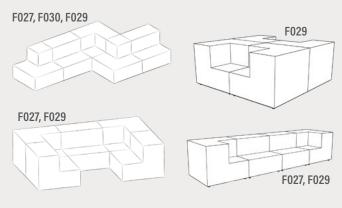
CONSTRUCTION

- Solid foam construction
- MDF baseboard to fit foot options
- Reinforced seams and stitching
- Made in USA
- Backed with a lifetime warranty

MODIFICATION

- Textile and placement
- Leg and foot options
- Colored stitching
- Power
- Embroidery

QUICK COMBOS





HOW TO SPECIFY F029

STEP 1: HEIGHT

DIMENSION (LxW)	HEIGHT	STEP HEIGHT
38" x 38"	32"	16.5"

STEP 2: FOOT

1" STANDARD FOOT OPTIONS



Nylon Glide (G1)



Felt Glide (G1)



1" Low Profile Leg (L1) Black *Reference the product breakdown on back for availability.

STEP 3: GRADE AND TEXTILE

GRADES & SWATCHES



CLICK TO VIEW »

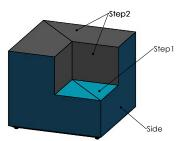


FABRIC DIRECTON

CLICK TO VIEW »

*Thread will default to match the seat textile.

COLOR GUIDE



STEP 4: ACCESSORIES (OPTIONAL)

INTEGRATED POWER OPTIONS* (PI, PI+)



White



Silver

PI = 1 Power Unit PI+ = 2 Power Units

EMBROIDERY

- Personalize your furniture with embroidery!
- We can embroider logos up to 12" x 15".

CAL TB-133

- Optional flame retardant add on.

EMBROIDERY SPECS





 \odot



STEP 5: CONFIGURE PART NUMBER

FILL IN YOUR PART NUMBER

F n 2 9	- 3 8	x 3 8	x 3 2	-					
FAMILY	L	W	H	FOOT	POWER				
		STEP 1		STEP 2	STEP 4* (OPTIONAL)				

EXAMPLE PART NUMBER

EMBROIDERY*

F	0	2	9	-	3	8	X	3	8	X	3	2	2	G	1	-	Ρ	1	
FAM	FAMILY L					W.				H.			F00	T-,		POV	/ER		

STEP 6: CONFIGURE DESCRIPTION

CIDE			TION		
1. SIDE 1. Side					
LOCATION	GRADE	MANUFACTURER	PATTERN	COLOR	
2. BACK					STEP
2. Back					
LOCATION	GRADE	MANUFACTURER	PATTERN	COLOR	
3. STEP 1					
3. Step 1					
LOCATION	GRADE	MANUFACTURER	PATTERN	COLOR	
4. STEP 2					
4. Step 2					
LOCATION	GRADE	MANUFACTURER	PATTERN	COLOR	
FOOT			POWER*		
F00T			POWEN	1	
NAME/COLOR			COLOR	QUANTITY	
EMBROIDERY*	·		EIDE DI	ETARDANCY*	
			- INE KI	I I ANDANGY*	
LOCATION	NAM				

EXAMPLE DESCRIPTION 1. SIDE Sage 1. Side Spradling Silvertex GRADE MANUFACTURER LOCATION PATTERN COLOR Tribeca LOCATION GRADE MANUFACTURER PATTERN 3. STEP -1 3. Step 1 3 Momentum Tribeca LOCATION GRADE MANUFACTURER PATTERN COLOR GRADE MANUFACTURER PATTERN " Nylon Glide NAME/COLOR QUANTITY

*Optional add-ons. Reference product breakdown for availability.

Rocket Logo

FIRE RETARDANCY*

EXAMPLE CONFIGURATION

F029-38x38x32-G1-PI

1. Side: Grade 1, Spradling, Silvertex, Sage $\, \mid \,$ 2. Back: Grade 3, Momentum, Tribeca, Fossil

3. Step 1: Grade 3, Momentum, Tribeca, Fossil \mid 4. Step 2: Grade 3, Momentum, Tribeca, Fossil

Foot: 1" Nylon Glide | Power: White, Quantity: 1 | Embroidery: Seat, Rocket logo | CAL TB-133

PRODUCT BREAKDOWN

TWO STEP INSIDE CORNER (F029)

	FOOT OPTIONS —												INTEGRATED POWER OPTION —							ı					
Product No. Dimen./Weight Zip Standard 3"Premium 6"Premium							Standard 3" Premium				6" Premium						TFL	Emb.							
(LxWxH)			Z	G1	L1	R3	C3	S16	S29	C6	T6	R6	M6	G1	L1	R3	C3	S16	S29	C6	T6	R6	M6	IIL	LIIID.
	F029-38x38x32	38" x 38" x 32" 58 lbs.		V	Y	_	_	_	_	_	_	_	_	✓	✓	_	_	_	_	_	_	_	_	_	✓



ADDITIONAL RESOURCES

