
OTTOMAN & BENCH SERIES

BENCH 48

Product No. F009

This multi-purpose bench combines style and comfort. You can place this in any configuration in media centers or classrooms. Its rectangular shape makes it a flexible option for small collaboration areas. Rearranging with it won't be a problem. Since it's primarily made of foam, it's lighter than similar furniture.



DETAILS

CONSTRUCTION

- Solid foam construction
- · Reinforced seams and stitching
- MDF baseboard to fit foot options
- Made in USA
- Backed with a lifetime warranty

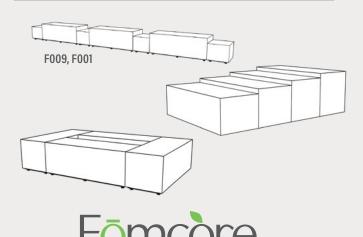
WEATHER RESISTANT 🗐 See series page for more details. »



MODIFICATION

- Seat height
- Textile and placement
- · Leg, caster, and foot options
- Fully zippered (no wood base)
- Colored stitching and zipper
- TFL work surface
- Power
- Embroidery

QUICK COMBOS



SERVE. CREATE. INSPIRE.

HOW TO SPECIFY FO09

STEP 1: SEAT HEIGHT

DIMENSION (LxW)	SEAT HEIGHT
	14"
	16"
40111011	18"
48" x 18"	20"

STEP 2: FOOT AND FULLY ZIPPERED

FULLY ZIPPERED



Fully Zippered (Z)

1" STANDARD FOOT OPTIONS



Nylon Glide (G1)



Felt Glide (G1)



1" Low Profile Leg (L1) Black

3" PREMIUM FOOT OPTIONS



3" Rectangle (R3) Black



3" Rectangle (R3) Silver



3" Caster (C3)

6" PREMIUM FOOT OPTIONS



Small Sled Leg (S16) Silver



Small Sled Leg (S16) Black



6" Mod Leg (M6)



6" Rectangle (R6) Black



6" Rectangle (R6) Silver



6" Triangle (T6) Black



6" Triangle (T6) Silver

STEP 3: GRADE AND TEXTILE

GRADES & FABRIC DIRECTION SWATCHES



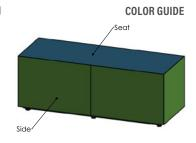
CLICK TO VIEW »

& COLOR GUIDE \odot





^{*}Thread will default to match the seat textile.



STEP 4: ACCESSORIES (OPTIONAL)

INTEGRATED POWER OPTIONS* (PI, PI+)



Silver

PI = 1 Power Unit PI+ = 2 Power Units

TFL WORKSURFACE (TFL)



White Wood

Grey

Natural Maple Marker

Board

Dark Wood



Crystal

EMBROIDERY

- Personalize your furniture with embroidery!
- We can embroider logos up to 12" x 15".

CAL TB-133

· Optional flame retardant add on.

EMBROIDERY SPECS



*Reference the product breakdown on back for availability

^{*}Reference the product breakdown on back for availability.

STEP 5: CONFIGURE PART NUMBER													
FILL IN YOUR PART NUMBER F 0 0 9 -	EXAMPLE PART NUMBER F 0 0 9 - 4 8 x 1 8 x 1 4 - R 3 - T F L P I FAMILY L W H FOOT/ZIP TFL POWER												
FILL IN YOUR DESCRIPTION 1. SEAT 1. Seat LOCATION GRADE MANUFACTURER PATTERN COLOR 2. SIDE	EXAMPLE DESCRIPTION 1. SEAT 1. Seat												
2. Side LOCATION GRADE MANUFACTURER PATTERN COLOR FOOT POWER* NAME/COLOR COLOR QUANTITY	3" Rectangle Leg - Black												
TFL WORKSURFACE* EMBROIDERY* FIRE RETARDANCY* LOCATION NAME													

EXAMPLE CONFIGURATION

F009-48x18x14-R3-TFLPI

1. Seat: Grade 1, Spradling, Silvertex, Sage \mid 2. Side: Grade 3, Momentum, Tribeca, Fossil

Foot: 3" Rectangle Leg Black | Power: White, Quantity: 1 | TFL Worksurface: White Wood | Embroidery: Seat, Rocket logo | CAL TB-133

PRODUCT BREAKDOWN

BENCH 48 (F009)

			FOOT OPTIONS												INTEGRATED POWER OPTION —										
Product No.	Dimen./Weight (LxWxH)	Zip	Stan	Standard		3" Premium		6" Premium						Standard		3" Premium		6" Premium						Emb.	
		Z	G1	L1	R3	C3	S16	S29	C6	T6	R6	M6	G1	L1	R3	C3	S16	S29	C6	T6	R6	M6	TFL	Lillo.	
F009-48x18x14	48" x 18" x 14" 21 lbs.	✓	✓	✓	✓	✓	✓	_	_	✓	✓	✓	✓	✓	✓	✓	_	_	_	_	_	_	✓	✓	
F009-48x18x16	48" x 18" x 16" 24 lbs.	✓	✓	√	✓	√	✓	_	_	√	√	√	✓	√	✓	√	_	_	_	_	_	_	✓	√	
F009-48x18x18	48" x 18" x 18" 26 lbs.	1	✓	√	√	√	✓	_	_	√	√	✓	✓	√	✓	✓	✓	_	_	✓	√	√	✓	√	
F009-48x18x20	48" x 18" x 20" 29 lbs.	1	V	√	√	√	√	_	_	√	√	√	√	√	✓	√	✓	_	_	√	√	√	✓	√	





*Optional add-ons. Reference product breakdown for availability.